ZANEEN_®

ONE 2.0 SURFACE

E9W602-

E9W602		-	-	
base number	Color Temperature	Finish Options	Lens Options	-

1. To build a product code in our configurator select the specify button on the base model # product page

2. To build a manual product code on this datasheet choose from the options listed below in blue font and add the suffix to the base model #

GENERAL

Series: One 2.0
Brand: Platek
Division: Exterior
Mounting Type: Surface
Mounting Location: Wall
Subcategory: Wall Effect
PHYSICAL
Shape: Cube
Length (mm): 150
Length (in): $5\frac{7}{8}$
Height (mm): 150
Depth (mm): 150
Height (in): 5 $\frac{1}{3}$
Depth (in): $5\frac{7}{8}$
Light Distribution: Direct
Weight (kg): 3.3
Weight (lbs): 7.3
Screws: No visible screws
Diffuser: Clear tempered glass / Diffused Sandblasted Glass
Fixture Finish: BLK / WHI / GRY / COR / ANT / BRZ
Fixture Material: Aluminum Die Cast

ELECTRICAL

Lamp Type: LED
Input Wattage (W): 17 / 9 / 25
Total Output Wattage (W): 15 / 8 / 23
Dimming: Non-Dimming / Phase Dimming (120vac Only)
Driver Included: Yes
Driver Location: Integrated
Driver Type: Constant Current - Universal
Driver Class: Class 2
Input Voltage (V): 120 - 277
Constant Current (MA): 1050 / 700 / 1050
Upon Request: Remote: 0-10Vdc dimming

LED

Color Temperature	(°K): 3000 / 4000	
	(10.3000/4000	

Max. Delivered Lumen (lm): 1055/1100 - 1420/1475 / 115/120 / 1170/1215
Nominal Lumen (lm): 1670/1735 / 135/140 / 1805/1875
CRI: >80 CRI
Lamp Life (hrs): 60000

OPTICAL


Optic°: 1 Opening


RATINGS AND CERTIFICATIONS

Certified By: Certified for North American Standards
IP rating: IP65
IK Rating: IK07
Bug Rating: B1 U0 G0

PROJECT			
ТҮРЕ			
SPECIFIER			
QUANTITY			
DATE			







150mm 5 7/8"

F

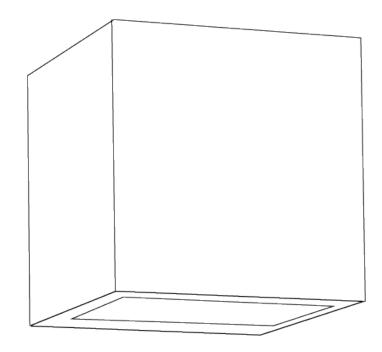
Available for International specifications by adding 'INT' at the end of the existing Model #. For assistance on 'custom' specifications, contact zteam@zaneen.com.



ONE 2.0 SURFACE

E9W602-

PROJECT



Available for International specifications by adding 'INT' at the end of the existing Model #. For assistance on 'custom' specifications, contact zteam@zaneen.com. In a constant effort to supply the best product, we reserve the right to change specifications or materials without notice. The most recent specification sheets are found at zaneen.com

ZANEEN_®

ONE 2.0 SURFACE

E9W604-

base number	Color	Finish
	Temperature	Options

_

1. To build a product code in our configurator select the specify button on the base model # product page

2. To build a manual product code on this datasheet choose from the options listed below in blue font and add the suffix to the base model #

GENERAL

Series: One 2.0
Brand: Platek
Division: Exterior
Mounting Type: Surface
Mounting Location: Wall
Subcategory: Wall Effect
PHYSICAL
Shape: Cube
Length (mm): 150
Length (in): 5 $\frac{1}{2}$
Height (mm): 150
Depth (mm): 150
Height (in): $5\frac{7}{8}$
Depth (in): 5 ⁷ / ₈
Light Distribution: Direct
Weight (kg): 3.3
Weight (lbs): 7.3
Screws: No visible screws
Diffuser: Clear tempered glass
Fixture Finish: BLK / WHI / GRY / COR / ANT / BRZ
Fixture Material: Aluminum Die Cast

ELECTRICAL

Lamp Type: LED
Input Wattage (W): 9
Total Output Wattage (W): 8
Dimming: Non-Dimming / Phase Dimming (120vac Only)
Driver Included: Yes
Driver Location: Integrated
Driver Type: Constant Current - Universal
Driver Class: Class 2
Input Voltage (V): 120 - 277
Constant Current (MA): 700
LED
Color Temperature (°K): 2700 / 3000 / 4000
Max. Delivered Lumen (lm): 115 - 120
Nominal Lumen (lm): 135 -140
CRI: >80 CRI
Lamma Life (hum): COOOO

LED

Color Temperature (°K): 2700 / 3000 / 4000
--

Max. Delivered Lumen (lm): 115 - 120	
Nominal Lumen (lm): 135 -140	
CRI: >80 CRI	
Lamp Life (hrs): 60000	
OPTICAL	

Optic°: 1 Opening

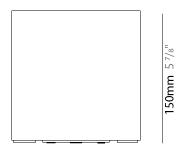
Beam Angle: 2

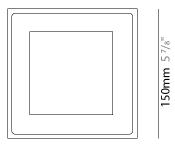
RATINGS AND CERTIFICATIONS

Certified By: Certified for North American Standards
IP rating: IP65
IK Rating: IK07
Bug Rating: B0 U0 G0

PRO IECT







150mm 5 7/8"

F

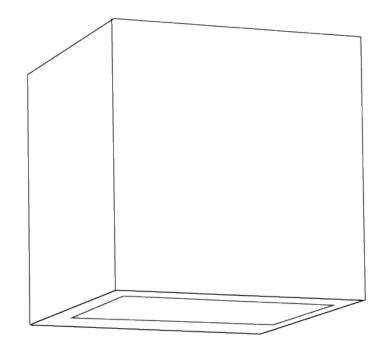
Available for International specifications by adding 'INT' at the end of the existing Model #. For assistance on 'custom' specifications, contact zteam@zaneen.com.



ONE 2.0 SURFACE

E9W604-

PROJECT			
ТҮРЕ			
SPECIFIER			
QUANTITY			
DATE			



Available for International specifications by adding 'INT' at the end of the existing Model #. For assistance on 'custom' specifications, contact zteam@zaneen.com.

Е

ZANEEN_®

ONE 2.0 SURFACE

E9W607-

base number	Color	Finish	
	Temperature	Options	

-

1. To build a product code in our configurator select the specify button on the base model # product page

2. To build a manual product code on this datasheet choose from the options listed below in blue font and add the suffix to the base model #

GENERAL

Series: One 2.0	
Brand: Platek	
Division: Exterior	
Mounting Type: Surface	
Mounting Location: Wall	
Subcategory: Wall Effect	
PHYSICAL	
Shape: Cube	
Length (mm): 150	
Length (in): 5 $\frac{7}{8}$	
Height (mm): 150	
Depth (mm): 150	
Height (in): $5\frac{7}{8}$	
Depth (in): 5 ⁷ / ₈	
Light Distribution: Direct	
Weight (kg): 3.3	
Weight (lbs): 7.3	
Screws: No visible screws	
Diffuser: Clear tempered glass	
Fixture Finish: BLK / WHI / GRY / COR / ANT / BRZ	
Fixture Material: Aluminum Die Cast	

ELECTRICAL

Lamp Type: LED	
Input Wattage (W): 25	
Dimming: Non-Dimming / Phase Dimming (120vac	Only)
Driver Included: Yes	
Driver Location: Integrated	
Driver Type: Constant Current - Universal	
Driver Class: Class 2	
Input Voltage (V): 120 - 277	
Constant Current (MA): 700	

LED

|--|

Max. Delivered Lumen (lm): 1170 - 1215	
Nominal Lumen (lm): 1805 - 1875	
CRI: >80 CRI	
Lamp Life (hrs): 60000	

OPTICAL

Optic°: 1 Opening	
Beam Angle: 2 / 50	

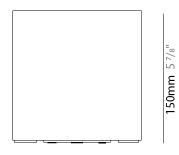
RATINGS AND CERTIFICATIONS

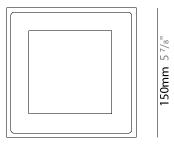
Certified By: Certified for North American Standards
IP rating: IP65
IK Rating: IK07
Bug Rating: B1 U3 G0

PROJECT

PROJECT			
TYPE			
SPECIFIER			
QUANTITY			
DATE			







150mm 5 7/8"

F

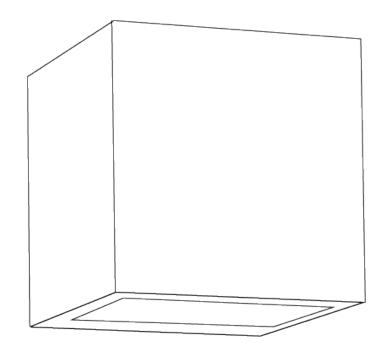
Available for International specifications by adding 'INT' at the end of the existing Model #. For assistance on 'custom' specifications, contact zteam@zaneen.com.



ONE 2.0 SURFACE

E9W607-

PROJECT



E

Available for International specifications by adding 'INT' at the end of the existing Model #. For assistance on 'custom' specifications, contact zteam@zaneen.com. In a constant effort to supply the best product, we reserve the right to change specifications or materials without notice. The most recent specification sheets are found at zaneen.com



ONE 2.0

PROJECT		
ТҮРЕ		
SPECIFIER		
QUANTITY		
DATE		

Fixture Finish



Digital: Not all screens are calibrated the same, and therefore, colors will appear differently between screens. Physical: When texture is involved, there will be variations in color, character and tone within a product series and between product families.

Е

Available for International specifications by adding 'INT' at the end of the existing Model #. For assistance on 'custom' specifications, contact zteam@zaneen.com. In a constant effort to supply the best product, we reserve the right to change specifications or materials without notice. The most recent specification sheets are found at zaneen.com

ZANEEN.

ONE 2.0

PROJECT

TYPE

SPECIFIER QUANTITY

DATE

LEGEND

↓	floor-mounted	¥	pivotable	\circledast	special LED (upon request) RGB, RGBW, tunable, gold+, meat+, art+, fashion+
フ	wall and ceiling: recessed and surface mounted	3	rotating	0	warm dim / natural dimming LED
Î	ceiling-mounted and wall-mounted	Œ	illuminate tilted	Ø	rechargeable battery powered
\rightarrow	wall-mounted	T	color of suspension cable	1111 1140	fixture with natural vivid LED (upon request)
Y	omni-directional light distribution	↓	length of suspension cable	CRI	color rendering index
À	direct light distribution	\Box	reflector degree selection	°К	color temperature
	direct/indirect light distribution	s s	super spot	LM	lumen (luminous flux)
Y	indirect light distribution	Å	lens	₩.	efficacy (lumens per watt)
	asymmetric light distribution	8	lens pack	UGR	Unified Glare Rating (UGR) range from 5-40
Ä	aura light distribution	0	shine ring	3	marine grade (AISI 316 stainless steel)
R	round wall or ceiling cut-out	\odot	integrated shine ring with diffuser	٢	walk on
5	square wall or ceiling cut-out	Ó	free individual colors 01-29	۲	drive on
d d	the supplied jig specifies the cutout dimensions	Ĩ	individual colors: 00 (free of charge), 01-25 (extra charge)	B SC	Dark Sky Compliance
(++) M++	minimum distance (meters) lamp - object	۲	luminaire part to be colored (F1)	Ġ	Americans with Disabilities Act (less than 4" off the wall located between 27"-84" from floor)
£	recessed depth		luminaire part to be colored (F2)		lamp protected against explosion
1	ceiling thickness in mm		luminaire part to be colored (F3)		blown glass using traditional methods by master glass blower
	ceiling thickness selection		luminaire part to be colored (F4)	(ه)	acoustic material
	dimmable DP (phase), DV (0-10V), DD (dali), DS (step-dim)		luminaire part to be colored (F5)		protection class l, protection insulation
~	included or excluded LED driver/transformer/ control gear		color of 3-circuit adaptor		protection class II, protection insulation
স	separately switchable	\odot	indirect diffuser		ETL Certified to UL and CSA Standards
シリ	sensor	D	direct diffuser	c (H) us	UL Certified to UL and CSA Standards
	remote control	$\boldsymbol{\textcircled{O}}$	ball-proof (upon request)	SP.	CSA Certified to UL and CSA Standards
ו	available upon request	U	accessory	2	Certified for North American Standards

IP RATING

IP20	protected against ingress of solid bodies greater than 12.5mm (finger)
IP33	protected against ingress of solid bodies greater than 2.5mm protected against sprays of water up to 60 degrees from the vertical (rain)
IP40	protected against ingress of solid bodies greater than 1mm (wire) no protection against the ingress of moisture
IP43	protected against ingress of solid bodies greater than 1mm (wire) protected against sprays of water up to 60 degrees from the vertical (rain)
IP44	protected against ingress of solid bodies greater than 1mm (wire) protected against water splashed from all directions
IP54	protected against limited ingress of dust (wet rooms/covered outdoor areas) protected against water splashed from all directions
IP65	protected against ingress of dust protected against jets of water
IP66	protected against ingress of dust protected against powerful jets of water or heavy seas
IP67	protected against ingress of dust protected against immersion of water between 15cm - 1m for 30 minutes
IP68	protected against ingress of dust protected against immersion of water under pressure for long periods

IK RATING

КО1	protected against 0.14 joules impact (equivalent to 0.25kg mass dropped from 56mm above the surface)
IK02	protected against 0.2 joules impact (equivalent to 0.25kg mass dropped from 80mm above the surface)
КОЗ	protected against 0.35 joules impact (equivalent to 0.25kg mass dropped from 140mm above the surface)
КО4	protected against 0.5 joules impact (equivalent to 0.25kg mass dropped from 200mm above the surface)
КО5	protected against 0.7 joules impact (equivalent to 0.25kg mass dropped from 280mm above the surface)
KOS	protected against 1 joules impact (equivalent to 0.25kg mass dropped from 400mm above the surface)
КОТ	protected against 2 joules impact (equivalent to 0.5kg mass dropped from 400mm above the surface)
КОВ	protected against 5 joules impact (equivalent to 1.7kg mass dropped from 300mm above the surface)
1609	protected against 10 joules impact (equivalent to 5.0kg mass dropped from 200mm above the surface)
IK10	protected against 20 joules impact (equivalent to 5.0kg mass dropped from 400mm above the surface)